UNITED STATES SECURITIES AND EXCHANGE COMMISSION

Washington, D.C. 20549

SCHEDULE 14A

Proxy Statement Pursuant to Section 14(a) of the Securities Exchange Act of 1934 (Amendment No.)

Filed by the Registrant $extsf{ }$

Filed by a Party other than the Registrant $\ \square$

Check the appropriate box:

Preliminary Proxy Statement

□ Confidential, for Use of the Commission Only (as permitted by Rule 14a-6(e)(2))

□ Definitive Proxy Statement

Definitive Additional Materials

Soliciting Material under §240.14a-12

ALKERMES PLC

(Name of Registrant as Specified In Its Charter)

(Name of Person(s) Filing Proxy Statement, if other than the Registrant)

Payment of Filing Fee (Check the appropriate box):

☑ No fee required.

Fee computed on table below per Exchange Act Rules 14a-6(i)(1) and 0-11.

- (1) Title of each class of securities to which transaction applies:
- (2) Aggregate number of securities to which transaction applies:
- (3) Per unit price or other underlying value of transaction computed pursuant to Exchange Act Rule 0-11 (set forth the amount on which the filing fee is calculated and state how it was determined):
- (4) Proposed maximum aggregate value of transaction:

(5) Total fee paid:

 \Box Fee paid previously with preliminary materials.

Check box if any part of the fee is offset as provided by Exchange Act Rule 0-11(a)(2) and identify the filing for which the offsetting fee was paid previously. Identify the previous filing by registration statement number, or the Form or Schedule and the date of its filing.

(1) Amount Previously Paid:

(2)	Form, Schedule or Registration Statement No.:
-----	---

(3) Filing Party:

(4) Date Filed:

On February 16, 2022, Alkermes plc (the "Company") issued the following press release and displayed the following investor presentation in connection with the Company's announcement of its financial results for the three months and year ended December 31, 2021 and financial expectations for the year ending December 31, 2022:

Alkermes Contacts:

For Investors:	Sandy Coombs	+1 781 609 6377
For Media:	Katie Joyce	+1 781 249 8927

Alkermes plc Reports Financial Results for the Fourth Quarter and Year Ended Dec. 31, 2021 and Provides Financial Expectations for 2022

Revenues of \$1.17 Billion in 2021, GAAP Loss per Share of \$0.30 and Diluted Non-GAAP Earnings per Share of \$0.78 —

— Financial Expectations for 2022 and Updated Long-Term Profitability Targets Reflect Focus on Proprietary Products and Continued Operating Efficiency —

DUBLIN, Feb. 16, 2022 — <u>Alkermes plc</u> (Nasdaq: ALKS) today reported financial results for the quarter and year ended Dec. 31, 2021 and provided financial expectations for 2022.

"In 2021, we made significant progress against our strategic priorities of growing our commercial business, expanding and advancing our development pipeline and driving profitability," said Richard Pops, Chief Executive Officer of Alkermes. "The year was highlighted by the FDA approval and our commercial launch of our oral atypical antipsychotic, LYBALVI®, which joined ARISTADA®, our long-acting injectable antipsychotic, in our psychiatry franchise. We drove new growth with VIVITROL® in the alcohol dependence indication. We met important pipeline milestones, initiating potential registration-enabling studies for nemvaleukin and advancing our HDAC inhibitor and orexin development candidates. In 2022, we are focused on execution as we advance the commercial launch of LYBALVI, enroll our nemvaleukin clinical studies, demonstrate disciplined allocation of capital and manage the business to drive long-term profitability and value creation for our shareholders."

<u>Quarter Ended Dec. 31, 2021 Financial Highlights</u>

- Total revenues for the quarter were \$324.5 million. This compared to \$280.0 million for the same period in the prior year.
- Total operating expenses for the quarter were \$322.1 million. This compared to \$310.7 million for the same period in the prior year.
- Net income according to generally accepted accounting principles in the United States (GAAP) was \$0.9 million for the quarter, or a basic and diluted GAAP earnings per share of \$0.01. This compared to GAAP net loss of \$42.6 million, or a basic and diluted GAAP loss per share of \$0.27, for the same period in the prior year.
- Non-GAAP net income was \$38.5 million for the quarter, or a non-GAAP basic earnings per share of \$0.24 and diluted earnings per share of \$0.23. This compared to non-GAAP net income of \$16.5 million, or a non-GAAP basic and diluted earnings per share of \$0.10 for the same period in the prior year.

Year Ended Dec. 31, 2021 Financial Results

<u>Revenues</u>

•

- Total revenues for the year were \$1.17 billion. This compared to \$1.04 billion in the prior year.
 Net sales of proprietary products for the year were \$627.4 million, compared to \$551.8 million is
 - Net sales of proprietary products for the year were \$627.4 million, compared to \$551.8 million in the prior year. O Net sales of VIVITROL were \$343.9 million, compared to \$310.7 million in the prior year, representing an
 - increase of approximately 11%.
 Net sales of ARISTADAⁱ were \$275.4 million, compared to \$241.0 million in the prior year, representing an increase of approximately 14%.
 - 0 Net sales of LYBALVI were \$8.2 million, following commercial launch in October 2021.
 - Manufacturing and royalty revenues for the year were \$541.8 million, compared to \$484.0 million in the prior year.

- Royalty revenues from INVEGA SUSTENNA®/XEPLION®, INVEGA TRINZA®/TREVICTA® and INVEGA HAFYERA® (the "long-acting INVEGA products") were \$303.1 million, compared to \$274.2 million in the prior year.
- Manufacturing and royalty revenues from RISPERDAL CONSTA® were \$50.9 million, compared to \$71.4 million in the prior year.
- Manufacturing and royalty revenues from VUMERITY[®] were \$87.4 million, compared to \$22.5 million in the prior year.

Costs and Expenses

- Total operating expenses for the year were \$1.20 billion, compared to \$1.15 billion in the prior year.
 - Cost of Goods Manufactured and Sold were \$197.4 million, compared to \$178.3 million in the prior year.
 - O R&D expenses were \$406.5 million, compared to \$394.6 million in the prior year. R&D expenses in 2021 included a \$25.0 million development milestone paid to the former shareholders of Rodin Therapeutics, Inc. related to the company's HDAC inhibitor platform. Excluding this milestone, R&D expenses for the year were \$381.5 million.
 - Selling, General and Administrative (SG&A) expenses were \$561.0 million, compared to \$538.8 million in the prior year, primarily reflecting increased investment to support the launch of LYBALVI.

Profitability

- GAAP net loss for the year was \$48.2 million, or a basic and diluted GAAP loss per share of \$0.30 and included the \$25.0 million development milestone. This compared to GAAP net loss of \$110.9 million, or a basic and diluted GAAP loss per share of \$0.70, in the prior year.
- Non-GAAP net income for the year was \$129.1 million, or a non-GAAP basic earnings per share of \$0.80 and diluted earnings per share of \$0.78 and included the \$25.0 million development milestone. This compared to non-GAAP net income of \$68.6 million, or a non-GAAP basic and diluted earnings per share of \$0.43, in the prior year.

Balance Sheet

• At Dec. 31, 2021, Alkermes recorded cash, cash equivalents and total investments of \$765.7 million, compared to \$659.8 million at Dec. 31, 2020, driven primarily by the company's operating results and changes in working capital. The company's total debt outstanding as of Dec. 31, 2021 was \$295.8 million.

"In 2021, we managed the business to achieve the high end of our overall financial expectations, as we drove topline growth, continued to optimize our cost structure and focused on operational efficiencies. At the same time, we invested in key strategic priorities including the launch of LYBALVI and the nemvaleukin development program," commented Iain Brown, Chief Financial Officer of Alkermes. "We enter 2022 in a solid financial position. Our financial expectations for the year reflect our continued focus on driving the growth of our proprietary products and disciplined capital allocation focused on opportunities with high potential return on investment in support of the company's strategy and to drive shareholder value creation."

Financial Expectations for 2022

The following financial expectations for 2022 assume improvement in COVID-19 pandemic-related disruptions, beginning in the second quarter. If current disruptions do not decrease as anticipated, or if new COVID-19-related disruptions emerge, the company's ability to meet these expectations could be negatively impacted. These financial expectations also reflect removal of all royalties from worldwide sales of the long-acting INVEGA products beginning in 2022. Alkermes has, to date, only received notice of partial termination relating to royalties from the long-acting INVEGA products in the U.S., after January 2022. Alkermes has not received a notice of termination from Janssen in respect of any markets outside the U.S. However, for financial planning purposes only, the company has decided to remove all royalties related to sales in markets outside the U.S. after May 2022. Alkermes continues to disagree with the position taken by Janssen and is prepared to pursue all options at its disposal to enforce its contractual rights and address any unauthorized use of its intellectual property.

All line items are according to GAAP, except as otherwise noted.

	2022 Expectations
In millions (except per share amounts)	
Total Revenue	\$1,000 - \$1,090
VIVITROL Net Sales	\$355 – \$385
ARISTADA Net Sales	\$290 - \$320
LYBALVI Net Sales	\$55 – \$75
INVEGA Franchise Royalties*	\$45 - \$50
Cost of Goods Sold	\$215 – \$225
R&D Expenses	\$385 - \$415
SG&A Expenses	\$575 – \$605
Amortization of Intangible Assets	~\$35
Other Expense, Net	5 - 10
Income Tax Benefit	(\$10) – (\$15)
GAAP Net Loss	(\$180) – (\$210)
GAAP Net Loss per Share+	(\$1.10) – (\$1.29)
Non-GAAP Net Loss	(\$30) – \$0
Non-GAAP Loss Per Share+	(\$0.18) - \$0.00
Capital Expenditures	\$35 - \$40

*Reflects royalties related to sales of INVEGA SUSTENNA/INVEGA TRINZA/INVEGA HAFYERA in the U.S. through January 2022 and royalties related to sales of XEPLION/TREVICTA through May 2022.

+2022 per share expectations are calculated based on a weighted average basic share count of approximately 163.0 million shares outstanding and a weighted average diluted share count of approximately 166.5 million shares outstanding.

Mr. Brown continued, "Over the last several years, we have worked to position the business such that our topline performance will be fueled primarily by the growth of our proprietary products. We estimate that the early termination of the Janssen license agreement in the United States and the impact of its potential termination outside the United States would together reduce our total revenues by approximately \$260 million in 2022. From an operational perspective, we have adapted our budget, recognizing that even if we are able to favorably resolve our situation with Janssen, that resolution could take time. Today we are updating our long-term profitability targets to reflect exclusion of worldwide royalties from the long-acting INVEGA products. In the

event that the situation with Janssen resolves in a manner favorable to Alkermes, or Janssen does not terminate our license agreement in markets outside the U.S., we would be positioned to accelerate the achievement of these targets. The revised profitability targets that we are announcing today reflect feedback from many of our institutional shareholders, our commitment to continued expense management and our focus on driving long-term profitability."

Profitability Targets

The company today updated its long-term profitability targets to reflect the removal of all royalty revenues related to sales of the long-acting INVEGA products in the U.S. after January 2022 and outside the U.S. after May 2022. The company is not providing reconciliations of, or comparable GAAP measures for, the following updated non-GAAP profitability targets, as they are not determinable without unreasonable efforts.*

The company is committed to achieving:

- FY 2025 non-GAAP net income equal to 25% of the company's total revenues and EBITDAⁱⁱ margin of 20% of total revenues
- FY 2026 non-GAAP net income equal to 30% of the company's total revenues and EBITDA margin of 25% of total revenues

As a bridge to these long-term profitability targets, the company expects to achieve non-GAAP net income in the range of 15% to 20% of the company's total revenues in FY 2024.

Recent Events:

Psychiatry and Addiction

- In October 2021, the company presented clinical data and epidemiology and health economics and outcomes research from its psychiatry and addiction portfolios at scientific conferences, including Psych Congress, the International Society for Affective Disorders (ISAD) Conference, and the Neuroscience Education Institute (NEI) Congress.
- In February 2022, the company announced positive topline results from ENLIGHTEN-Early, a phase 3b study that evaluated the effect of LYBALVI

compared to olanzapine on body weight in patients with schizophrenia, schizophreniform disorder or bipolar I disorder who were early in their illness. The company plans to submit results from the ENLIGHTEN-Early study to a peer-reviewed journal for publication and present full study results at upcoming scientific meetings.

Oncology

- In November 2021, the company presented data from the ION-01 study, a phase 2 trial evaluating intravenous nemvaleukin alfa ("nemvaleukin") in combination with pembrolizumab (KEYTRUDA®) in patients with recurrent or metastatic head and neck squamous cell carcinoma that had previously progressed on an anti-PD-(L)1 therapy, at the Society for Immunotherapy of Cancer's (SITC) 36th Annual Meeting.
- In January 2022, the company presented a poster at the American Society of Clinical Oncology (ASCO) Gastrointestinal (GI) Cancers Symposium, highlighting clinical data related to advanced GI cancers from ARTISTRY-1, a phase 1/2 study evaluating the tolerability and efficacy of nemvaleukin administered intravenously as a monotherapy and in combination with pembrolizumab, and preclinical data from the study of nemvaleukin in combination with novel agents in GI cancers.

Neuroscience

In November 2021, the company announced dosing of the first subject in a phase 1 study evaluating the safety and tolerability of ALKS 1140 in healthy adults. ALKS 1140 is designed to increase functional synaptic connections and synaptic integrity in the brain.

Corporate

• In November 2021, the company announced the appointment of a new independent director, Cato T. Laurencin, M.D., Ph.D., to the company's Board of Directors. Dr. Laurencin was designated by Sarissa Capital Management LP and certain affiliates (collectively "Sarissa") in connection with Sarissa's April 2021 agreement with the company. Dr. Laurencin brings significant experience across a wide range of medical and scientific disciplines, strong administrative skills, and a focus on public health that is consistent with the company's values and business strategy.

Other

In November 2021, the company announced receipt of notices of partial termination in respect of two license agreements with Janssen Pharmaceutica N.V., a subsidiary of Johnson & Johnson Company and, under these agreements, a licensee and recipient of Alkermes' nanoparticulate formulation technology, known as NanoCrystal[®] technology. The terminations impact know-how royalties related to sales of long-acting INVEGA products and other products in the United States.

Conference Call

Alkermes will host a conference call and webcast presentation with accompanying slides at 8:00 a.m. ET (1:00 p.m. GMT) on Wednesday, Feb. 16, 2022, to discuss these financial results and provide an update on the company. The webcast may be accessed on the Investors section of Alkermes' website at <u>www.alkermes.com</u>. The conference call may be accessed by dialing +1 877 407 2988 for U.S. callers and +1 201 389 0923 for international callers. In addition, a replay of the conference call will be available from 11:00 a.m. ET (4:00 p.m. GMT) on Wednesday, Feb. 16, 2022, through Wednesday, Feb. 23, 2022, and may be accessed by visiting Alkermes' website or by dialing +1 877 660 6853 for U.S. callers and +1 201 612 7415 for international callers. The replay conference ID is 13726455.

About Alkermes plc

Alkermes plc is a fully-integrated, global biopharmaceutical company developing innovative medicines in the fields of neuroscience and oncology. The company has a portfolio of proprietary commercial products focused on alcohol dependence, opioid dependence, schizophrenia and bipolar I disorder, and a pipeline of product candidates in development for neurodegenerative disorders and cancer. Headquartered in Dublin, Ireland, Alkermes has an R&D center in Waltham, Massachusetts; a research and manufacturing facility in Athlone, Ireland; and a manufacturing facility in Wilmington, Ohio. For more information, please visit Alkermes' website at www.alkermes.com.

Non-GAAP Financial Measures

This press release includes information about certain financial measures that are not prepared in accordance with GAAP, including non-GAAP net income (loss), non-GAAP basic and diluted earnings (loss) per share, non-GAAP net income margin (non-GAAP net income/total revenue) and EBITDA margin (EBITDA/total revenue). These non-GAAP measures are not based on any standardized methodology prescribed by GAAP and are not necessarily comparable to similar measures presented by other companies.

Non-GAAP net income (loss) adjusts for certain one-time and non-cash charges by excluding from GAAP results: share-based compensation expense; amortization; depreciation; non-cash net interest expense; certain other one-time or non-cash items; and the income tax effect of these reconciling items. EBITDA represents earnings before interest, tax, depreciation and amortization; earnings include share-based compensation expense.

The company's management and Board of Directors utilize these non-GAAP financial measures to evaluate the company's performance. The company provides these non-GAAP measures of the company's performance to investors because management believes that these non-GAAP financial measures, when viewed with the company's results under GAAP and the accompanying reconciliations, are useful in identifying underlying trends in ongoing operations. However, non-GAAP net income (loss), non-GAAP basic and diluted earnings (loss) per share, non-GAAP net income margin and EBITDA margin are not measures of financial performance. Further, non-GAAP net income (loss), non-GAAP basic and diluted earnings (loss) per share, non-GAAP basic and diluted earnings (loss) per share, non-GAAP net income (loss), non-GAAP basic and diluted earnings (loss) per share, non-GAAP net income (loss), non-GAAP basic and diluted earnings (loss) per share, non-GAAP basic and basic and diluted earnings (loss) per share, non-GAAP basic and basic an

A reconciliation of GAAP to non-GAAP financial measures has been provided in the tables included in this press release.

*The company has not provided full financial expectations for time periods after the year ending Dec. 31, 2022 and therefore is not providing reconciliations of, or comparable GAAP measures

for, non-GAAP net income margins or EBITDA margins, for time periods after the year ending Dec. 31, 2022. Reconciliations of such forward-looking non-GAAP profitability measures to comparable GAAP measures are not determinable without unreasonable efforts due to the inherent difficulty in forecasting and quantifying certain future financial amounts necessary for such reconciliations, which amounts could have a significant impact on the company's future financial results, including such non-GAAP profitability measures and the comparable GAAP financial measures.

Note Regarding Forward-Looking Statements

Certain statements set forth in this press release constitute "forward-looking statements" within the meaning of the Private Securities Litigation Reform Act of 1995, as amended, including, but not limited to, statements concerning: the company's expectations concerning its future financial and operating performance, business plans or prospects, including plans to drive growth, long-term profitability and shareholder value creation and the company's profitability targets and its ability to achieve such targets; the potential impacts on the company of Janssen's notice of partial termination ; the company's expectations of improvement in COVID-19-related disruptions; the potential therapeutic and commercial value of the company's marketed and development products; the company's expectations concerning its future development activities and commercial activities, including in respect of investments in the company's development pipeline and the launch of LYBALVI. The company cautions that forward-looking statements are inherently uncertaint. The forward-looking statements are neither promises nor guarantees and they are necessarily subject to a high degree of uncertainty and risk. Actual performance and results may differ materially from those expressed or implied in the forward-looking statements due to various risks and uncertainties. These risks and uncertainties include, among others: the company may not be able to achieve its revised financial and profitability metrics in a timely manner or at all; the impacts of the ongoing COVID-19 pandemic and continued efforts to mitigate its spread on the company's business, results of operations or financial condition, including impacts on healthcare systems and patient and healthcare provider access to the

company's commercial products; the unfavorable outcome of arbitration or litigation, including so-called "Paragraph IV" litigation and other patent litigation, or other disputes related to the company's products or products using the company's proprietary technologies; clinical development activities may not be completed on time or at all; the results of the company's development activities may not be positive, or predictive of final results from such activities, results of future development activities or real-world results: the U.S Food and Drug Administration (FDA) may not agree with the company's regulatory approval strategies or components of the company's marketing applications or the adequacy of the data and other information included in its submissions to support the FDA's requirements for approval; regulatory submissions may not occur or be submitted in a timely manner; the FDA or regulatory authorities outside the U.S. may make adverse decisions regarding the company's products; the company and its licensees may not be able to continue to successfully commercialize their products or support growth of revenue from such products; there may be a reduction in payment rate or reimbursement for the company's products or an increase in the company's financial obligations to government payers; the company's products may prove difficult to manufacture, be precluded from commercialization by the proprietary rights of third parties, or have unintended side effects, adverse reactions or incidents of misuse; and those risks and uncertainties described under the heading "Risk Factors" in the company's most recent Annual Report on Form 10-K and in subsequent filings made by the company with the U.S. Securities and Exchange Commission (SEC), which are available on the SEC's website at <u>www.sec.gov</u>. Existing and prospective investors are cautioned not to place undue reliance on these forward-looking statements, which speak only as of the date hereof. Except as required by law, the company disclaims any intention or responsibility for updating or revising any forward-looking statements contained in this press release.

VIVITROL[®] is a registered trademark of Alkermes, Inc.; ARISTADA[®], ARISTADA INITIO[®] and LYBALVI[®] are registered trademarks of Alkermes Pharma Ireland Limited, used by Alkermes, Inc. under license; RISPERDAL CONSTA[®], INVEGA SUSTENNA[®], XEPLION[®], INVEGA TRINZA[®], TREVICTA[®], and INVEGA HAFYERA[®] are registered trademarks of Johnson & Johnson Company; VUMERITY[®] is a registered trademark of Biogen MA Inc., used by Alkermes under license; and KEYTRUDA[®] is a registered trademark of Merck Sharp & Dohme Corp., a subsidiary of Merck & Co., Inc., Kenilworth, NJ, USA.

Important Additional Information and Where to Find It

The company intends to file a definitive proxy statement, accompanying proxy card and other relevant documents with the SEC in connection with the solicitation of proxies for the company's 2022 Annual General Meeting of Shareholders. BEFORE MAKING ANY VOTING DECISION, SHAREHOLDERS OF THE COMPANY ARE URGED TO READ ALL RELEVANT DOCUMENTS FILED WITH OR FURNISHED TO THE SEC, INCLUDING THE COMPANY'S DEFINITIVE PROXY STATEMENT AND ANY AMENDMENTS AND SUPPLEMENTS THERETO, BECAUSE THEY WILL CONTAIN IMPORTANT INFORMATION. Investors and shareholders will be able to obtain a copy of the definitive proxy statement and other documents filed by the company with the SEC free of charge from the SEC's website at <u>www.sec.gov</u>. In addition, copies will be available at no charge by visiting the "Investors" section of the company's website at <u>www.alkermes.com</u>, as soon as reasonably practicable after such materials are filed with, or furnished to, the SEC.

Certain Information Regarding Participants in the Solicitation

The company, its directors and certain of its executive officers are participants in the solicitation of proxies from shareholders in respect of the company's 2022 Annual General Meeting of Shareholders. Information regarding the names of such participants and their respective interests in the company by security holdings or otherwise is set forth in the company's Form 10-K for the year ended Dec. 31, 2021, to be filed with the SEC on or around Feb. 16, 2022; the company's definitive proxy statement for the company's 2021 Annual General Meeting of Shareholders, filed with the SEC on May 10, 2021; the company's Current Reports on Form 8-K filed with the SEC from time to time; and in Initial Statements of Beneficial Ownership on Form 3 or Statements of Change in Ownership on Form 4 filed with the SEC from time to time. These documents can be obtained free of charge from the sources indicated above. Additional information regarding the direct and indirect interests of these participants, by security holdings or otherwise, will also be included in the definitive proxy statement for the company's 2022 Annual General Meeting of Shareholders, filed with the SEC, if and when they become available.

(tables follow)

Alkermes plc and Subsidiaries Selected Financial Information (Unaudited)

Condensed Consolidated Statements of Operations - GAAP (In thousands, except per share data)		Months Ended nber 31, 2021	Three Months Ended December 31, 2020		
Revenues:					
Product sales, net	\$	178,916	\$	148,961	
Manufacturing and royalty revenues		143,372		130,893	
License revenue		2,000		_	
Research and development revenue		175		141	
Total Revenues		324,463		279,995	
Expenses:					
Cost of goods manufactured and sold		53,682		42,922	
Research and development		98,374		112,107	
Selling, general and administrative		160,408		145,778	
Amortization of acquired intangible assets		9,616		9,917	
Total Expenses		322,080		310,724	
Operating Income (Loss)		2,383		(30,729)	
Other Expense, net:					
Interest income		453		1,036	
Interest expense		(2,405)		(1,869)	
Change in the fair value of contingent consideration		(750)		(12,681)	
Other income, net		546		2,597	
Total Other Expense, net		(2,156)		(10,917)	
Income (Loss) Before Income Taxes		227		(41,646)	
Income Tax (Benefit) Provision		(646)		996	
Net Income (Loss) — GAAP	\$	873	\$	(42,642)	
Earnings (Loss) Per Share:					
GAAP earnings (loss) per share — basic and diluted	\$	0.01	\$	(0.27)	
Non-GAAP earnings per share — basic	\$	0.24	\$	0.10	
Non-GAAP earnings per share — diluted	\$	0.23	\$	0.10	
Non-GAAP earnings per snare — unuteu	¢	0.25	\$	0.10	
Weighted Average Number of Ordinary Shares Outstanding:					
Basic — GAAP and Non-GAAP		161,833		159,153	
Diluted — GAAP		166,803		159,153	
Diluted — Non-GAAP		166,803		161,267	
An itemized reconciliation between net income (loss) on a GAAP basis and non-GAA	AP net income is as follows:				
Net Income (Loss) — GAAP	\$	873	\$	(42,642)	
Adjustments:					
Share-based compensation expense		19,020		24,884	
Depreciation expense		11,527		10,411	
Amortization expense		9,616		9,917	
Income tax effect related to reconciling items		(3,355)		1,121	
Non-cash net interest expense		117		166	
Change in the fair value of contingent consideration		750		12,681	
Non-GAAP Net Income	\$	38,548	\$	16,538	

Alkermes plc and Subsidiaries Selected Financial Information (Unaudited)

Condensed Consolidated Statements of Operations - GAAP (In thousands, except per share data)	Year Ended ember 31, 2021		Year Ended ember 31, 2020
Revenues:			
Product sales, net	\$ 627,424	\$	551,760
Manufacturing and royalty revenues	541,807		484,000
License revenue	3,500		1,050
Research and development revenue	 1,020		1,946
Total Revenues	1,173,751		1,038,756
Expenses:			
Cost of goods manufactured and sold	197,387		178,316
Research and development	406,526		394,588
Selling, general and administrative	560,977		538,827
Amortization of acquired intangible assets	 38,148		39,452
Total Expenses	1,203,038		1,151,183
Operating Loss	 (29,287)		(112,427)
Other (Expense) Income, net:			
Interest income	2,408		6,960
Interest expense	(11,219)		(8,659)
Change in the fair value of contingent consideration	(1,427)		3,945
Other income, net	219		13,644
Total Other (Expense) Income, net	(10,019)		15,890
Loss Before Income Taxes	 (39,306)		(96,537)
Income Tax Provision	 8,863		14,324
Net Loss — GAAP	\$ (48,169)	\$	(110,861)
	 (10,100)	ф	(110,001)
(Loss) Earnings Per Share:			
GAAP loss per share — basic and diluted	\$ (0.30)	\$	(0.70)
Non-GAAP earnings per share — basic	\$ 0.80	\$	0.43
Non-GAAP earnings per share — diluted	\$ 0.78	\$	0.43
Weighted Average Number of Ordinary Shares Outstanding:			
Basic and diluted — GAAP	 160,942		158,803
Basic — Non-GAAP	 160,942		158,803
Diluted — Non-GAAP	 164,753		159,861
An itemized reconciliation between net loss on a GAAP basis and non-GAAP net income is as follows:			
Net Loss — GAAP	\$ (48,169)	\$	(110,861)
Adjustments:			
Share-based compensation expense	87,623		90,161
Depreciation expense	40,505		42,402
Amortization expense	38,148		39,452
Income tax effect related to reconciling items	6,994		10,092
Non-cash net interest expense	469		666
Debt refinancing charge	2,109		—
Change in the fair value of contingent consideration	1,427		(3,945)
Acquisition of IPR&D			674
	\$ 129,106	\$	68,641

Alkermes plc and Subsidiaries Selected Financial Information (Unaudited)

Condensed Consolidated Balance Sheets (In thousands)	December 31, 2021	December 31, 2020
Cash, cash equivalents and total investments	\$ 765,741	\$ 659,807
Receivables	313,193	275,143
Inventory	150,335	125,738
Contract assets	13,363	14,401
Prepaid expenses and other current assets	48,967	60,662
Property, plant and equipment, net	341,054	350,003
Intangible assets, net and goodwill	166,916	204,064
Other assets	224,915	259,912
Total Assets	\$ 2,024,484	\$ 1,949,730
Long-term debt — current portion	\$ 3,000	\$ 2,843
Other current liabilities	468,286	435,415
Long-term debt	292,804	272,118
Contract liabilities — long-term	11,491	16,397
Other long-term liabilities	136,319	155,975
Total shareholders' equity	1,112,584	1,066,982
Total Liabilities and Shareholders' Equity	\$ 2,024,484	\$ 1,949,730
Ordinary shares outstanding (in thousands)	161,937	159,161

This selected financial information should be read in conjunction with the consolidated financial statements and notes thereto included in Alkermes plc's Annual Report on Form 10-K for the year ended December 31, 2021, which the company intends to file in February 2022.

Alkermes plc and Subsidiaries Revenues for Calendar Year 2021 and 2020

(In thousands)	ree Months Ended ⁄Iarch 31, 2021	ree Months Ended June 30, 2021	 ree Months Ended ptember 30, 2021	 ree Months Ended cember 31, 2021	D	Year Ended ecember 31, 2021
Revenues:						
VIVITROL	\$ 74,534	\$ 88,417	\$ 88,865	\$ 92,038	\$	343,854
Long-acting INVEGA products	61,570	81,072	79,323	81,140		303,105
ARISTADA	55,429	72,391	68,872	78,663		275,355
VUMERITY	13,440	20,348	26,749	26,885		87,422
RISPERDAL CONSTA	14,162	14,450	10,970	11,287		50,869
LYBALVI	—	—	—	8,215		8,215
Key Commercial Product Revenues	219,135	276,678	274,779	298,228		1,068,820
Legacy Product Revenues	30,675	26,424	19,252	24,060		100,411
License Revenue	1,500	_	_	2,000		3,500
Research and Development Revenues	120	615	110	175		1,020
Total Revenues	\$ 251,430	\$ 303,717	\$ 294,141	\$ 324,463	\$	1,173,751

(In thousands)	 ree Months Ended March 31, 2020	Th	aree Months Ended June 30, 2020	ree Months Ended ptember 30, 2020	ree Months Ended cember 31, 2020	D	Year Ended ecember 31, 2020
Revenues:							
VIVITROL	\$ 78,769	\$	71,646	\$ 80,258	\$ 80,049	\$	310,722
Long-acting INVEGA products	54,927		69,385	73,366	76,522		274,200
ARISTADA	50,957		58,769	62,400	68,912		241,038
RISPERDAL CONSTA	27,316		13,729	14,510	15,805		71,360
VUMERITY	1,691		2,594	2,713	15,543		22,541
Key Commercial Product Revenues	213,660		216,123	233,247	256,831		919,861
Legacy Product Revenues	32,317		30,797	29,762	23,023		115,899
License Revenue	—	`	_	1,050	_		1,050
Research and Development Revenues	243		609	953	141		1,946
Total Revenues	\$ 246,220	\$	247,529	\$ 265,012	\$ 279,995	\$	1,038,756

Alkermes plc and Subsidiaries 2022 Guidance — GAAP to Non-GAAP Adjustments

An itemized reconciliation between projected loss per share on a GAAP basis and projected loss per share on a non-GAAP basis is as follows:

(In millions, except per share data)	A	mount	Shares	Los	s Per Share
Projected Net Loss — GAAP	\$	(195.0)	163	\$	(1.20)
Adjustments:					
Share-based compensation expense		99.0			
Depreciation expense		40.0			
Amortization expense		35.0			
Income tax effect related to reconciling items		5.0			
Non-cash net interest expense		1.0			
Projected Net Loss — Non-GAAP	\$	(15.0)	163	\$	(0.09)

Projected GAAP and non-GAAP measures reflect mid-points within ranges of estimated guidance.

ⁱ The term "ARISTADA" as used in this press release refers to ARISTADA and ARISTADA INITIO®, unless the context indicates otherwise. ⁱⁱ Calculated as earnings before interest, taxation, depreciation, amortization and one-time items, includes share-based compensation expenses.

Fourth Quarter and Year-End 2021 Financial Results & Business Update

February 16, 2022





Forward-Looking Statements and Non-GAAP Financial Information

Certain statements set forth in this presentation constitute "forward-looking statements" within the meaning of the Private Securities Litigation Reform Act of 1995, as amended, including, but not limited to, statements concerning: the company's sequectations of improvement in COVID-19 pandemicrelated disruptions beginning in the second quarter of 2022; the potential therapeutic and commercial and operating performance, business plans or prospects, including the company's sequectations of improvement in COVID-19 pandemicrelated disruptions beginning in the second quarter of 2022; the potential therapeutic and commercial value of the company's marketed and development products; and the company's plans to execute on its 2022 strategic priorities, including with regard to its commarcial partfolio, its development pipeline, and its financial aspectations and long-term profitability trapped or uncertaints and risk. Actual performance, business results may offse able to achieve its targeted financial and profitability matrics in a timely manner or at all; the impacts of the ongoing COVID-19 pandemic and continued efforts to mitigate its spread on the company's business, results of aperations or financial condition; the unfavorable outcome of fittigation, including to-called "Paragraph IV" litigation or other pattern litigation which may lead to compary's business, results of aperations or financial condition; the unfavorable outcome of fittigation, including studies may not be predictive of future or final data from such studies or real-world results; the U.S. Food and Drag Administration ("FDA") or other regulatory submitties may not agree with the company's engulatory approxel, studies or company's products the company's products the able to achieve a transformation based existed of the company's modules the able to achieve the solute of results of the company's modules the bale to achieve a site information included in the company's modules the products or support growth of revenue from such preductive of futu

Non-GAAP Financial Measures: This presentation includes information about certain financial measures that are not prepared in accordance with generally accepted accounting principles in the U.S. (GAAP), including non-GAAP not income, non-GAAP earnings per share and EBITDA. These non-GAAP measures are not based on any standardized methodology prescribed by GAAP and are not necessarily comparable to similar measures presented by other comparies. Reconciliations of non-GAAP financial measures that are not presented in extent reasonably determinable, can be found in the Alkernes pic Current Report on Form 8-K filed with the SEC on Feb. 16, 2022 and in the Appendix of this presentation.

Note Regarding Trademarks: The company and its affiliates are the owners of various U.S. foderal trademark registrations (¹) and other trademarks (¹⁰), including ARESTADA⁴, ARESTADA NUTIO⁴, LYBALVI⁵ and VNVTROL⁴. Any other trademarks referred to in this presentation are the property of their respective owners. Appearances of such other trademarks herein should not be construed as any indicator that their respective owners will not assert their registrations (¹) and other trademarks herein should not be construed as any indicator that their respective owners will not assert their registrations (¹) and other trademarks herein should not be construed as any indicator that their respective owners will not assert their registrations (¹) and the respective owners.

Alkermes

es All rightsresevent


Agenda

- Introduction
 Sandy Coombs, SVP, Investor Relations & Corporate Affairs
- Welcome
 Richard Pops, Chief Executive Officer
- Q4 & FY 2021 Financial Results; 2022 Financial Expectations lain Brown, Chief Financial Officer
- Q4 & FY 2021 Commercial Review
 Todd Nichols, Chief Commercial Officer
- R&D Pipeline Update
 Richard Pops, Chief Executive Officer

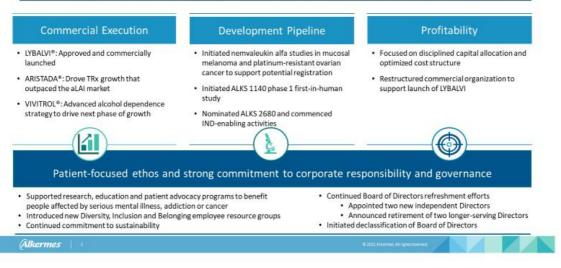
Alkermes |

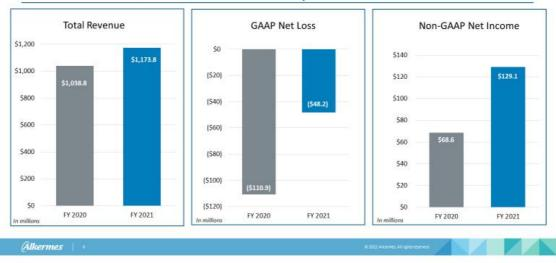
2012 Alkennes Allignes exerved

Three Strategic Priorities Grounded in Strong Culture of Responsibility



2021 Key Achievements Advanced Core Business Objectives





FY 2021 Financial Results Summary

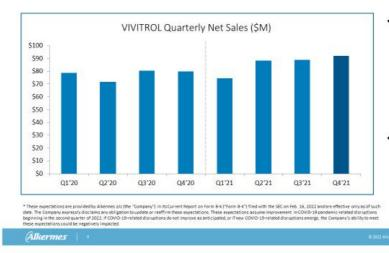
Q4 2021 Revenue Summary

In millions, except %	Q4'21	Q4'20	Δ Q4'21 vs. Q4'20
VIVITROL [®]	\$92.0	\$80.0	15.0%
ARISTADA**	\$78.7	\$68.9	14.2%
LYBALVI*	\$8.2	-	NA
Manufacturing & Royalty Revenue	\$143.4	\$130.9	9.5%
License Revenue	\$2.0	-	NA
Research & Development Revenue	\$0.2	\$0.1	24.1%
Total Revenue	\$324.5	\$280.0	15.9%
mounts in the table above do not sum due to rounding. Inclusive of ARISTADA INITIO*			

2021 Revenue Summary

In millions, except %	FY 2021	FY 2020	Δ 2021 vs. 2020
VIVITROL*	\$343.9	\$310.7	10.7%
ARISTADA**	\$275.4	\$241.0	14.2%
LYBALVI*	\$8.2	-	NA
Manufacturing & Royalty Revenue	\$541.8	\$484.0	11.9%
License Revenue	\$3.5	\$1.1	233.3%
Research & Development Revenue	\$1.0	\$1.9	(47.6%)
Total Revenue	\$1,173.8	\$1,038.8	13.0%

VIVITROL[®] Performance and Expectations



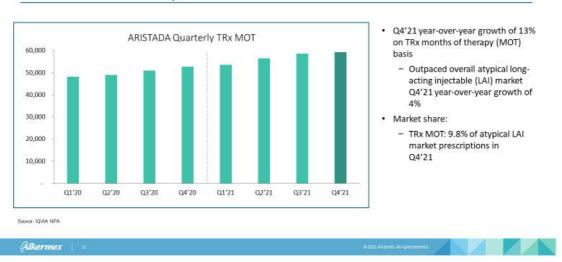
- FY'21 year-over-year net sales increased 11% to \$343.9M, driven by unit growth of 10%
 - Gross-to-net deductions: 51.5% in FY'21, compared to 49.9% in FY'20
 - Inventory levels increased sequentially by ~\$3M, in line with typical seasonal patterns
- FY'22 net sales expected to range from \$355M - \$385M*
 - Expect gross-to-net deductions of ~52% in FY'22
 - Expect Q1'22 net sales in the range of \$78M - \$83M



FY'21 year-over-year net sales increased 14% to \$275.4M, driven by unit growth of 11%

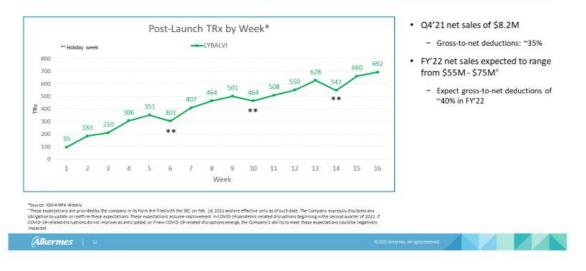
- Gross-to-net deductions: 53.7% in FY'21, compared to 53.3% in FY'20
- Inventory levels increased by ~\$3M, which is expected to be drawn down in Q1'22
- FY'22 net sales expected to range from \$290M - \$320M⁺
 - Expect gross-to-net deductions of ~55% in FY'22
 - Expect Q1'22 net sales in the range of \$68M - \$73M

ARISTADA® Performance and Expectations



ARISTADA® Prescription Growth Trends

LYBALVI® Performance and Expectations



Alkermes: 2022 Financial Expectations*

(in millions, except per share amounts)	Financial Expectations for Year Ending Dec. 31, 2022	
Revenues	\$1,000 - \$1,090	Expected net sales of proprietary
COGS	\$215 - \$225	products:
R&D Expense	\$385 - \$415	 VIVITROL[®] net sales of \$355M - \$385M
SG&A Expense	\$575 - \$605	 ARISTADA® net sales of
Amortization of Intangible Assets	~\$35	\$290M - \$320M
Other Expense, net	\$5 - \$10	 LYBALVI® net sales of
Income Tax Benefit	(\$10) - (\$15)	\$55M – \$75M
GAAP Net Loss	(\$180) (\$210)	 Includes \$45M – \$50M of royalties related to sales of INVEGA SUSTENNA
GAAP Net Loss Per Share	(\$1.10) - (\$1.29)	INVEGA TRINZA and INVEGA
Non-GAAP Net Loss*	(\$30) – \$0	HAFYERA in the U.S. through January 2022 and sales of XEPLION/TREVICTA
Non-GAAP Net Loss Per Share (Diluted)	(\$0.18) - \$0.00	outside the U.S. through May 2022

Inset equitational to violation of Company in a form a finite manufacture of 2021. (COMD) beneficial to violation of a company factor of a company factor of a company factor of 2021. (COMD) beneficial to violation of a company factor of 2021. (COMD) beneficial to violation of a company factor of 2021. (COMD) beneficial to violation of a company factor of 2021. (COMD) beneficial to violation of 2021. (CO

(Alkermes |

© 2022 Alikernes A

Revised Profitability Targets

Profitability Targets

	FY '25	FY '26
NGNI/Revenue*	25%	30%
EBITDA/Revenue*	20%	25%

- These financial expectations reflect removal of all royalties from worldwide sales of INVEGA SUSTENNA, INVEGA TRINZA, INVEGA HAFYERA, TREVICTA, and XEPLION beginning in 2022
- As a bridge to these targets, the Company expects to achieve non-GAAP net income in the range of 15% to 20% of its total revenues in 2024*



The Company is not providing reconciliations of, or comparable GAP measures for, forward-looking non-GAP profitability targets bicause the comparable GAP measures are not determinable without unreasonable efforts due to the interest difficulty in forwarding and quartifying retrain future financial ensurements are set with the comparable GAP measures are not determinable without unreasonable efforts due to the interest difficulty in financial measures. **Reconciliations of this non-GAP financial measure to the most directly comparable GAP financial measures can be found in the Appendix of this presentation.

NGNI: Non-GAAP net income; EBITDA: Earnings before interest, tax, depreciation, amortization; earnings include share-based compensation expense

Alkermes | "

Looking Ahead: 2022 Strategic Priorities

Portfolio	Drive growth of VIVITROL® in alcohol dependence indication and increase ARISTADA® share of aLAI market
Nemvaleukin	 Advance enrollment of ARTISTRY-6 & ARTISTRY-7 Execute clinical evaluation of subcutaneous and less frequent IV dosing Pursue strategic collaborations to expand development program
Early-stage Pipeline	 ALKS 1140: Conduct additional preclinical work to support phase 1 dose escalation ALKS 2680: Complete IND-enabling activities and prepare for initiation of FIH study Engineered cytokines: Advance IL-12 and IL-18 preclinical programs to key decision points
Financial	Execute against 2022 financial expectations and revised long-term profitability targets

Important Additional Information and Where to Find It

The Company intends to file a definitive proxy statement, accompanying proxy card and other relevant documents with the SEC in connection with the solicitation of proxies for the Company's 2022 annual general meeting of shareholders. BEFORE MAKING ANY VOTING DECISION, SHAREHOLDERS OF THE COMPANY ARE URGED TO READ ALL RELEVANT DOCUMENTS FILED WITH OR FURNISHED TO THE SEC, INCLUDING THE COMPANY'S DEFINITIVE PROXY STATEMENT AND ANY AMENDMENTS AND SUPPLEMENTS THERETO, BECAUSE THEY WILL CONTAIN IMPORTANT INFORMATION. Investors and shareholders will be able to obtain a copy of the definitive proxy statement and other documents filed by the Company with the SEC free of charge from the SEC's website at <u>www.sec.gov</u>. In addition, copies will be available at no charge by visiting the "Investors" section of the Company's website at <u>www.alkermes.com</u>, as soon as reasonably practicable after such materials are filed with, or furnished to, the SEC.

The Company, its directors and certain of its executive officers are participants in the solicitation of proxies from shareholders in respect of the Company's 2022 annual general meeting of shareholders. Information regarding the names of such participants and their respective interests in the Company by security holdings or otherwise is set forth in the Company's Form 10-K for the year ended Dec. 31, 2021, to be filed with the SEC on or about Feb. 16, 2022; the Company's definitive proxy statement for the Company's 2021 annual general meeting of shareholders, filed with the SEC on May 10, 2021; the Company's Current Reports on Form 8-K filed with the SEC from time to time; and in Initial Statements of Beneficial Ownership on Form 3 or Statements of Change in Ownership on Form 4 filed with the SEC from time to time. These documents can be obtained free of charge from the sources indicated above. Additional information regarding the direct and indirect interests of these participants, by security holdings or otherwise, will also be included in the definitive proxy statement for the Company's 2022 annual general meeting of shareholders and other relevant materials to be filed with the SEC, if and when they become available.

Alkermes

Appendix: GAAP to Non-GAAP Adjustments

		ar Ended
(In millions, except margin %)	December	31, 2021
Total Revenues	\$	1,173.8
Net Loss — GAAP	\$	(48.2)
Net Loss Margin — GAAP		-4%
Adjustments:		
Share-based compensation expense		87.6
Depreciation expense	40.5 38.2	
Amortization expense		
Income tax effect related to reconciling items		7.0
Non-cash net interest expense		0.5
Change in the fair value of contingent consideration		1.4
Debt refinancing		2.1
Non-GAAP Net Income	\$	129.1
Non-GAAP Net Income Margin		11%

