UNITED STATES SECURITIES AND EXCHANGE COMMISSION

Washington, D.C. 20549

FORM 8-K

CURRENT REPORT PURSUANT TO SECTION 13 OR 15(d) OF THE SECURITIES EXCHANGE ACT OF 1934

Date of Report (Date of earliest event reported): October 24, 2024

ALKERMES PUBLIC LIMITED COMPANY

(Exact name of registrant as specified in its charter)

Ireland

001-35299

98-1007018 (IRS Employer Identification No.)

(State or other jurisdiction of incorporation)

(Commission File Number)

Connaught House, 1 Burlington Road Dublin 4, Ireland D04 C5Y6

(Address of principal executive offices)

Registrant's telephone number, including area code: + 353-1-772-8000

Check the appropriate box below if the Form 8-K filing is intended to simultaneously satisfy the filing obligation of the registrant under any of the following provisions (see General Instruction A.2. below):

□ Written communications pursuant to Rule 425 under the Securities Act (17 CFR 230.425)

□ Soliciting material pursuant to Rule 14a-12 under the Exchange Act (17 CFR 240.14a-12)

Pre-commencement communications pursuant to Rule 14d-2(b) under the Exchange Act (17 CFR 240.14d-2(b))

D Pre-commencement communications pursuant to Rule 13e-4(c) under the Exchange Act (17 CFR 240.13e-4(c))

Securities registered pursuant to Section 12(b) of the Act:

Title of each class	Trading Symbol(s)	Name of each exchange on which registered
Ordinary shares, \$0.01 par value	ALKS	Nasdaq Global Select Market

Indicate by check mark whether the registrant is an emerging growth company as defined in Rule 405 of the Securities Act of 1933 (§230.405 of this chapter) or Rule 12b-2 of the Securities Exchange Act of 1934 (§240.12b-2 of this chapter).

Emerging growth company \Box

If an emerging growth company, indicate by check mark if the registrant has elected not to use the extended transition period for complying with any new or revised financial accounting standards provided pursuant to Section 13(a) of the Exchange Act.

Item 2.02 Results of Operations and Financial Condition.

On October 24, 2024, Alkermes plc (the "Company") announced financial results for the three and nine months ended September 30, 2024. Copies of the related press release and the investor presentation to be displayed during the Company's conference call on October 24, 2024 discussing such financial results are furnished herewith as Exhibit 99.1 and Exhibit 99.2, respectively. This information, including Exhibits 99.1 and 99.2, shall not be deemed "filed" for purposes of Section 18 of the Securities Exchange Act of 1934, as amended (the "Exchange Act"), or incorporated by reference in any filing under the Securities Act of 1933, as amended, or the Exchange Act, except as shall be expressly set forth by specific reference in such a filing.

Item 9.01 Financial Statements and Exhibits.

(d) Exhibits

EXHIBIT INDEX

Exhibit No.	Description
99.1	Press release issued by Alkermes plc on October 24, 2024 announcing financial results for the three and nine months ended September 30, 2024.
99.2	Investor presentation to be displayed by Alkermes plc on October 24, 2024.
104	Cover page interactive data file (embedded within the Inline XBRL document).

2

SIGNATURE

Pursuant to the requirements of the Securities Exchange Act of 1934, the registrant has duly caused this report to be signed on its behalf by the undersigned hereunto duly authorized.

ALKERMES PLC

Date: October 24, 2024

By: /s/ Blair C. Jackson

Blair C. Jackson Executive Vice President, Chief Operating Officer (Interim Principal Financial Officer)

3

Alkermes Contacts:

 For Investors:
 Sandy Coombs
 +1 781 609 6377

 For Media:
 Katie Joyce
 +1 781 249 8927

Alkermes plc Reports Third Quarter 2024 Financial Results

— Third Quarter Revenues of \$378.1 Million —

- Net Sales of Proprietary Products Increased Approximately 18% Year-Over-Year -

- GAAP Net Income from Continuing Operations of \$92.8 Million and Diluted GAAP Earnings per Share from Continuing Operations of \$0.56 -

- Company Reiterates 2024 Financial Expectations -

DUBLIN, Oct. 24, 2024 — Alkermes plc (Nasdaq: ALKS) today reported financial results for the third quarter of 2024.

"Our third quarter financial results reflect strong year-over-year growth of our portfolio of proprietary commercial products and position us well to meet our strategic, operational and financial priorities for the year. Looking ahead, we believe growing our proprietary commercial products and advancing our pipeline, particularly ALKS 2680, our novel, investigational, orexin 2 receptor agonist, and additional orexin development candidates, will serve as the key drivers of shareholder value. We plan to manage the business to deliver significant profitability and cash flow while investing in these strategic initiatives," said Richard Pops, Chief Executive Officer of Alkermes. "2025 has the potential to be a transformational year for Alkermes as we expect to complete the ongoing phase 2 studies in narcolepsy type 1 and narcolepsy type 2, and prepare for potential registrational studies for ALKS 2680. With the potential to transform the treatment of hypersomnolence disorders, and with broad potential applicability across other symptomatic domains, orexin 2 receptor agonists represent one of the most exciting new therapeutic categories in development and we believe a significant opportunity for Alkermes and our shareholders."

Key Financial Highlights

Revenues

	Three Mo Septer		Nine Months Ended September 30,				
(In millions)	2024	2023		2024		2023	
Total Revenues	\$ 378.1	\$ 380.9	\$	1,127.6	\$	1,285.9*	
Total Proprietary Net Sales	\$ 273.0	\$ 231.8	\$	775.8	\$	678.0	
VIVITROL®	\$ 113.7	\$ 99.3	\$	323.2	\$	298.0	
ARISTADA ^{®i}	\$ 84.7	\$ 81.8	\$	249.6	\$	244.3	
LYBALVI®	\$ 74.7	\$ 50.7	\$	203.1	\$	135.7	

Profitability

		Three Months Ended September 30,					Nine Months Ended September 30,				
(In millions)		2024		2023		2024		2023*			
GAAP Net Income From Continuing Operations	\$	92.8	\$	91.6	\$	226.4	\$	358.6			
GAAP Net Loss From Discontinued Operations	\$	(0.4)	\$	(43.8)	\$	(5.8)	\$	(115.6)			
GAAP Net Income	\$	92.4	\$	47.8	\$	220.6	\$	243.0			
Non-GAAP Net Income From Continuing Operations	\$	121.4	\$	150.4	\$	321.0	\$	314.7			
Non-GAAP Net Loss From Discontinued Operations	\$	(0.4)	\$	(40.8)	\$	(5.8)	\$	(108.5)			
Non-GAAP Net Income	\$	121.0	\$	109.5	\$	315.2	\$	206.2			
EBITDA From Continuing Operations	\$	112.3	\$	107.2	\$	282.4	\$	413.5			
EBITDA From Discontinued Operations	\$	(0.5)	\$	(44.6)	\$	(6.9)	\$	(121.9)			
EBITDA	\$	111.8	\$	62.7	\$	275.5	\$	291.5			
	1										

*As a result of the successful resolution of the arbitration with Janssen Pharmaceutica N.V., the nine months ended September 30, 2023 included approximately \$195.4 million of back royalties (and related interest) related to U.S. net sales of long-acting INVEGA® products that would ordinarily have been recognized in prior periods.

Revenue Highlights

LYBALVI

- Revenues for the quarter were \$74.7 million.
- Revenues and total prescriptions for the quarter grew 47% and 37%, respectively, compared to the third quarter of 2023.

ARISTADAi

• Revenues for the quarter were \$84.7 million.

VIVITROL

- Revenues for the quarter were \$113.7 million.
- Revenues for the quarter grew 14% compared to the third quarter of 2023, driven by the alcohol dependence indication.

Manufacturing & Royalty Revenues

- Royalty revenues from INVEGA SUSTENNA[®]/XEPLION[®], INVEGA TRINZA[®]/TREVICTA[®] and INVEGA HAFYERA[®]/BYANNLI[®] for the quarter were \$58.4 million.
- VUMERITY® manufacturing and royalty revenues for the quarter were \$32.6 million.

Key Operating Expenses

Please see Note 1 below for details regarding discontinued operations.

	Three Months Ended September 30,				Nine Mont Septem	
(In millions)	2024		2023		2024	2023
R&D Expense - Continuing Operations	\$ 59.9	\$	64.9	\$	187.2	\$ 196.9
R&D Expense – Discontinued Operations	\$ 0.5	\$	32.3	\$	6.9	\$ 94.7
SG&A Expense - Continuing Operations	\$ 150.4	\$	156.4	\$	498.2	\$ 520.0
SG&A Expense – Discontinued Operations	\$ —	\$	13.1	\$	—	\$ 29.2

Balance Sheet

At Sept. 30, 2024, the company recorded cash, cash equivalents and total investments of \$927.8 million, compared to \$962.5 million at June 30, 2024. The company's total debt outstanding as of Sept. 30, 2024 was \$288.8 million.

Share Repurchase Program

During the third quarter of 2024, the company repurchased approximately 4.4 million of the company's ordinary shares under the share repurchase program authorized in February 2024, at a total purchase price of \$115.6 million. As of Sept. 30, 2024, the company had \$200 million (exclusive of any fees, commissions or other related expenses) remaining under the program.

Financial Expectations for 2024

Alkermes reiterates its financial expectations for 2024, as set forth in its press release dated Feb. 15, 2024.

Recent Events

- In October 2024, the company hosted an investor event to review its portfolio of orexin 2 receptor agonists and development strategy. The company presented data from its ALKS 2680 phase 1b study in patients with narcolepsy type 1 (NT1), narcolepsy type 2 (NT2) and idiopathic hypersonnia (IH), and discussed the study design for its ongoing phase 2 studies in NT1 and NT2. The company also announced its plans to initiate a phase 2 study in patients with IH in 2025.
- In September 2024, the company presented positive clinical data from its phase 1b study of ALKS 2680 in patients with NT2 and IH at the European Sleep Research Society's 27th Congress, Sleep Europe 2024.
- In August 2024, the company announced the initiation of its Vibrance-2 phase 2 study of ALKS 2680 in patients with NT2.
- In August 2024, the company published its latest Corporate Responsibility Report, which details how the company integrates environmental, social and governance considerations into its business. A copy of the report is available on the Responsibility section of Alkermes' website.

Notes and Explanations

 The company determined that upon the separation of its oncology business, completed on Nov. 15, 2023, the oncology business met the criteria for discontinued operations in accordance with Financial Accounting Standards Board Accounting Standards Codification 205, Discontinued Operations. Accordingly, the accompanying selected financial information has been updated to present the results of the oncology business as discontinued operations for the three and nine months ended Sept. 30, 2023.

Conference Call

Alkermes will host a conference call and webcast presentation with accompanying slides at 8:00 a.m. ET (1:00 p.m. BST) on Thursday, Oct. 24, 2024, to discuss these financial results and provide an update on the company. The webcast may be accessed on the Investors section of Alkermes' website at www.alkermes.com. The conference call may be accessed by dialing +1 877 407 2988 for U.S. callers and +1 201 389 0923 for international callers. In addition, a replay of the conference call may be accessed by visiting Alkermes' website.

About Alkermes plc

Alkermes plc is a global biopharmaceutical company that seeks to develop innovative medicines in the field of neuroscience. The company has a portfolio of proprietary commercial products for the treatment of alcohol dependence, opioid dependence, schizophrenia and bipolar I disorder, and a pipeline of clinical and preclinical candidates in development for neurological disorders, including narcolepsy and idiopathic hypersomnia. Headquartered in Ireland, Alkermes also has a corporate office and research and development center in Massachusetts and a manufacturing facility in Ohio. For more information, please visit Alkermes' website at www.alkermes.com.

Non-GAAP Financial Measures

This press release includes information about certain financial measures that are not prepared in accordance with generally accepted accounting principles in the U.S. (GAAP), including non-GAAP net income and EBITDA. These non-GAAP measures are not based on any standardized methodology prescribed by GAAP and are not necessarily comparable to similar measures presented by other companies.

Non-GAAP net income adjusts for certain one-time and non-cash charges by excluding from GAAP results: share-based compensation expense; amortization; depreciation; non-cash net interest expense; change in the fair value of contingent consideration; certain other one-time or non-cash items; and the income tax effect of these reconciling items. EBITDA represents earnings before interest, tax, depreciation and amortization; earnings include share-based compensation expense.

The company's management and board of directors utilize these non-GAAP financial measures to evaluate the company's performance. The company provides these non-GAAP financial measures of the company's performance to investors because management believes that these non-GAAP financial measures, when viewed with the company's results under GAAP and the accompanying reconciliations, are useful in identifying underlying trends in ongoing operations. However, non-GAAP net income and EBITDA are not measures of financial performance under GAAP and, accordingly, should not be considered as alternatives to GAAP measures as indicators of operating performance. Further, non-GAAP net income and EBITDA should not be considered measures of the company's liquidity.

A reconciliation of GAAP to non-GAAP financial measures has been provided in the tables included in this press release.

Note Regarding Forward-Looking Statements

Certain statements set forth in this press release constitute "forward-looking statements" within the meaning of the Private Securities Litigation Reform Act of 1995, as amended, including, but not limited to, statements concerning: the company's expectations concerning its future financial and operating performance, business plans or prospects, including drivers of shareholder value and profitability; and the company's expectations regarding development plans, activities and timelines for, and the potential therapeutic and commercial value of, ALKS 2680 and the company's other orexin portfolio candidates. The company cautions that forward-looking statements are inherently uncertain. The forward-looking statements are neither promises nor guarantees and they are necessarily subject to a high degree of uncertainty and risk. Actual performance and results may differ materially from those expressed or implied in the forward-looking statements due to various risks and uncertainties. These risks and uncertainties include, among others: whether the company is able to achieve its financial expectations, including those related to profitability; the unfavorable outcome of arbitration or litigation, including so-called "Paragraph IV" litigation and other patent litigation which may lead to competition from generic drug manufacturers, or other disputes related to the company's development activities may not be positive, or predictive of final results from such activities, results of future development activities or real-world results; the U.S. Food and Drug Administration (FDA) or regulatory authorities outside the U.S. may make adverse decisions regarding the company's products; the company and its licensees may not be able to continue to successfully commercialize their products or support revenue growth from such products; there may be a reduction in payment rate or reimbursement for the company's products or an increase in the company's financial obligations to government payers; the company's products may prove diff

4

precluded from commercialization by the proprietary rights of third parties, or have unintended side effects, adverse reactions or incidents of misuse; and those risks and uncertainties described under the heading "Risk Factors" in the company's Annual Report on Form 10-K for the year ended Dec. 31, 2023 and in subsequent filings made by the company with the U.S. Securities and Exchange Commission (SEC), which are available on the SEC's website at www.sec.gov. Existing and prospective investors are cautioned not to place undue reliance on these forward-looking statements, which speak only as of the date hereof. Except as required by law, the company disclaims any intention or responsibility for updating or revising any forward-looking statements contained in this press release.

VIVITROL[®] is a registered trademark of Alkermes, Inc.; ARISTADA[®], ARISTADA INITIO[®] and LYBALVI[®] are registered trademarks of Alkermes Pharma Ireland Limited, used by Alkermes, Inc. under license; BYANNLI[®], INVEGA[®], INVEGA HAFYERA[®], INVEGA SUSTENNA[®], INVEGA TRINZA[®], TREVICTA[®] and XEPLION[®] are registered trademarks of Johnson & Johnson or its affiliated companies; and VUMERITY[®] is a registered trademark of Biogen MA Inc., used by Alkermes under license.

(tables follow)

The term "ARISTADA" as used in this press release refers to ARISTADA and ARISTADA INITIO[®], unless the context indicates otherwise.

Alkermes plc and Subsidiaries Selected Financial Information (Unaudited)

d Consolidated Statements of Operations - GAAP Three Months Ended inds, except per share data) September 30, 2024			Three Months Ended September 30, 2023				
Revenues:							
Product sales, net	\$	272,999	\$	231,822			
Manufacturing and royalty revenues		105,144		149,113			
Research and development revenue		—		3			
Total Revenues		378,143		380,938			
Expenses:							
Cost of goods manufactured and sold		63,099		61,498			
Research and development		59,892		64,878			
Selling, general and administrative		150,382		156,373			
Amortization of acquired intangible assets		14		8,995			
Total Expenses		273,387		291,744			
Operating Income		104,756		89,194			
Other Income, net:							
Interest income		10,916		9,370			
Interest expense		(6,000)		(6,006)			
Other income, net		558		149			
Total Other Income, net		5,474		3,513			
Income Before Income Taxes		110,230		92,707			
Income Tax Provision		17,435		1,153			
Net Income From Continuing Operations		92,795		91,554			
Loss From Discontinued Operations — Net of Tax		(414)		(43,796)			
Net Income — GAAP	\$	92,381	\$	47,758			
GAAP Earnings (Loss) Per Ordinary Share - Basic:							
From continuing operations	\$	0.57	\$	0.55			
From discontinued operations	\$	(0.00)	\$	(0.26)			
From net income	\$	0.57	\$	0.29			
GAAP Earnings (Loss) Per Ordinary Share - Diluted:							
From continuing operations	\$	0.56	\$	0.53			
From discontinued operations	\$	(0.00)	\$	(0.25)			
From net income	\$	0.55	\$	0.28			
Weighted Average Number of Ordinary Shares Outstanding:							
Basic — GAAP and Non-GAAP		163,368		166,607			
Diluted — GAAP and Non-GAAP		167,025		171,903			

Condensed Consolidated Statements of Operations - GAAP (Continued) (In thousands, except per share data)		Months Ended mber 30, 2024		ree Months Ended ptember 30, 2023	
An itemized reconciliation between net income from continuing operations on a GAAP basis and EBITDA is as	_		_		
follows:					
Net Income from Continuing Operations	\$	92,795	\$	91,554	
Adjustments:					
Depreciation expense		6,958		8,886	
Amortization expense		14		8,995	
Interest income		(10,916)		(9,370)	
Interest expense		6,000		6,006	
Income tax provision		17,435		1,153	
EBITDA from Continuing Operations		112,286		107,224	
EBITDA from Discontinued Operations		(481)		(44,567)	
EBITDA	\$	111,805	\$	62,657	
An itemized reconciliation between net income from continuing operations on a GAAP basis and non-GAAP net income is as follows:					
Net Income from Continuing Operations	\$	92,795	\$	91,554	
Adjustments:					
Share-based compensation expense		22,533		21,733	
Depreciation expense		6,958		8,886	
Amortization expense		14		8,995	
Non-cash net interest expense		114		115	
Separation expense		206		9,640	
Income tax effect related to reconciling items		(1,255)		3,511	
Restructuring expense		_		5,938	
Non-GAAP Net Income from Continuing Operations		121,365		150,372	
Non-GAAP Net Loss from Discontinued Operations		(414)		(40,835)	
Non-GAAP Net Income	\$	120,951	\$	109,537	
Non-GAAP diluted earnings per ordinary share from continuing operations	\$	0.73	\$	0.87	
Non-GAAP diluted loss per ordinary share from discontinued operations	\$	(0.00)	\$	(0.24)	
Non-GAAP diluted earnings per ordinary share from net income	\$	0.72	\$	0.64	

Alkermes plc and Subsidiaries Selected Financial Information (Unaudited)

Condensed Consolidated Statements of Operations - GAAP (In thousands, except per share data)	Nine Months Ended September 30, 2024		
Revenues:			
Product sales, net	\$ 775,808	\$	678,026
Manufacturing and royalty revenues	351,835		607,888
Research and development revenue	3		16
Total Revenues	1,127,646		1,285,930
Expenses:			
Cost of goods manufactured and sold	183,215		182,911
Research and development	187,152		196,873
Selling, general and administrative	498,244		519,962
Amortization of acquired intangible assets	1,087		26,693
Total Expenses	869,698		926,439
Operating Income	257,948		359,491
Other Income, net:	· · · · · · · · · · · · · · · · · · ·		· · · · ·
Interest income	31,050		21,105
Interest expense	(17,930)		(16,978)
Other income (expense), net	2,793		(415)
Total Other Income, net	15,913		3,712
Income Before Income Taxes	273,861		363,203
Income Tax Provision	47,460		4,598
Net Income From Continuing Operations	 226,401		358,605
Loss From Discontinued Operations — Net of Tax	(5,834)		(115,627)
Net Income — GAAP	\$ 220,567	\$	242,978
GAAP Earnings (Loss) Per Ordinary Share - Basic:			
From continuing operations	\$ 1.36	\$	2.16
From discontinued operations	 (0.04)	\$	(0.70)
From net income	\$ 1.32	\$	1.47
GAAP Earnings (Loss) Per Ordinary Share - Diluted:			
From continuing operations	\$ 1.33	\$	2.10
From discontinued operations	\$ (0.03)	\$	(0.68)
From net income	\$ 1.30	\$	1.42
Weighted Average Number of Ordinary Shares Outstanding:			
Basic — GAAP and Non-GAAP	166,546		165,686
Diluted — GAAP and Non-GAAP	170,196		170,747

Condensed Consolidated Statements of Operations - GAAP (Continued) (In thousands, except per share data)		Months Ended mber 30, 2024	Nine Months Ended September 30, 2023		
An itemized reconciliation between net income from continuing operations on a GAAP basis and EBITDA is as					
follows:					
Net Income from Continuing Operations	\$	226,401	\$	358,605	
Adjustments:					
Depreciation expense		20,599		27,696	
Amortization expense		1,087		26,693	
Interest income		(31,050)		(21,105	
Interest expense		17,930		16,978	
Income tax provision		47,460		4,598	
EBITDA from Continuing Operations		282,427		413,465	
EBITDA from Discontinued Operations		(6,910)		(121,947	
EBITDA	\$	275,517	\$	291,518	
An itemized reconciliation between net income from continuing operations on a GAAP basis and non-GAAP net income is as follows: Net Income from Continuing Operations	\$	226,401	\$	358,605	
Adjustments:	Ψ	220,101	Ψ	550,005	
Share-based compensation expense		75,889		69,943	
Depreciation expense		20,599		27,696	
Amortization expense		1,087		26,693	
Separation expense		1,446		19,280	
Income tax effect related to reconciling items		(3,316)		3,332	
Gain on sale of Athlone manufacturing facility		(1,462)			
Restructuring expense		_		5,938	
Final award in the Janssen arbitration (2022 back royalties and interest)		—		(197,092	
Non-cash net interest expense		342		346	
Non-GAAP Net Income from Continuing Operations		320,986		314,741	
Non-GAAP Net Loss from Discontinued Operations		(5,834)		(108,511	
Non-GAAP Net Income	\$	315,152	\$	206,230	
Non-GAAP diluted earnings per ordinary share from continuing operations	\$	1.89	\$	1.84	
Non-GAAP diluted loss per ordinary share from discontinued operations	\$	(0.03)	\$	(0.64	
Non-GAAP diluted earnings per ordinary share from net income	\$	1.85	\$	1.21	

Alkermes plc and Subsidiaries Selected Financial Information (Unaudited)

Condensed Consolidated Balance Sheets (In thousands)	September 30, 2024			December 31, 2023
Cash, cash equivalents and total investments	\$	927,784	\$	813,378
Receivables		367,211		332,477
Inventory		191,087		186,406
Contract assets		2,969		706
Prepaid expenses and other current assets		94,047		98,166
Property, plant and equipment, net		225,422		226,943
Intangible assets, net and goodwill		83,931		85,018
Assets held for sale		_		94,260
Deferred tax assets		159,960		195,888
Other assets		102,880		102,981
Total Assets	\$	2,155,291	\$	2,136,223
Long-term debt — current portion	\$	3,000	\$	3,000
Other current liabilities		450,705		512,678
Long-term debt		285,823		287,730
Liabilities from discontinued operations		_		4,542
Other long-term liabilities		123,658		125,587
Total shareholders' equity		1,292,105		1,202,686
Total Liabilities and Shareholders' Equity	\$	2,155,291	\$	2,136,223
Ordinary shares outstanding (in thousands)		161,776		166,980

This selected financial information should be read in conjunction with the consolidated financial statements and notes thereto included in Alkermes plc's Quarterly Report on Form 10-Q for the quarter ended September 30, 2024, which the company intends to file in October 2024.

Alkermes plc and Subsidiaries Amounts Included in Discontinued Operations

(In thousands)	Three Months Ended March 31, 2024		Three Months Ended June 30, 2024		nded End ne 30, Septem		Sept	e Months Ended ember 30, 2024
Cost of goods manufactured and sold	\$	_	\$	_	\$	_	\$	_
Research and development		2,516		3,913		481		6,910
Selling, general and administrative		—		—		—		
Income tax benefit		(396)		(613)		(67)		(1,076)
Loss from discontinued operations, net of tax	\$	2,120	\$	3,300	\$	414	\$	5,834

(In thousands)		Three Months Ended March 31, 2023		Ended March 31,		Ended Ended March 31, June 30,		Ended June 30,	Three Months Ended September 30, 2023		Nine Months Ended September 30, 2023	
Cost of goods manufactured and sold	\$	11	\$	11	\$	11	\$	33				
Research and development		29,867		32,563		32,262		94,692				
Selling, general and administrative		6,644		9,502		13,073		29,219				
Income tax benefit		(6,727)		(40)		(1,550)		(8,317)				
Loss from discontinued operations, net of tax	\$	29,795	\$	42,036	\$	43,796	\$	115,627				



Third Quarter 2024 Financial Results & Business Update

October 24, 2024

Forward-Looking Statements and Non-GAAP Financial Information

Certain statements set forth in this presentation constitute "forward-looking statements" within the meaning of the Private Securities Litigation Reform Act of 1995, as amended, including, but not limited to, statements concerning: Alkermes ple's (the "Company") expectations with respect to its current and future financial, commercial and operating performance, business plans or prospects, including its expected revenue and profitability. The Company cautions that forward-looking statements are inherently uncertaint. Actual performance and results may differ materially from those expressed or implied in the forward-looking statements due to various risks, assumptions and uncertainties. These risks, assumptions and uncertainties include, among others: whether the Company is able to sustain profitability; the unfavorable outcome of arbitration or litigation, including so-called "Paragraph IV" litigation or other patent litigation which may lead to competition from generic drug manufacturers, or other disputs related to the Company's products or products using the Company's proprietary technologies; the Company's commercial activities may not result in the benefits that the Company anticipates; clinical development activities or real-world results; potential changes in the cost, scope, design or duration of the Company's development activities; the U.S. Food and Drug Administration or other regulatory authorities may make adverse decisions regarding the Company's products; the Company's products or an increase in the Company's financial obligations to government payers; the Company's prove difficult to manufacture, be precluded from commercialization by the proprietary rights of third parties, or have unintended side effects, adverse reactions or incidents of misuse; and those risks, assumptions and uncertainties described under the heading "Risk Factors" in the Company's website at www.alkermes.com in the 'Investors – SEC Filings' section. Existing and prospective investors are cautioned not to place undue relian

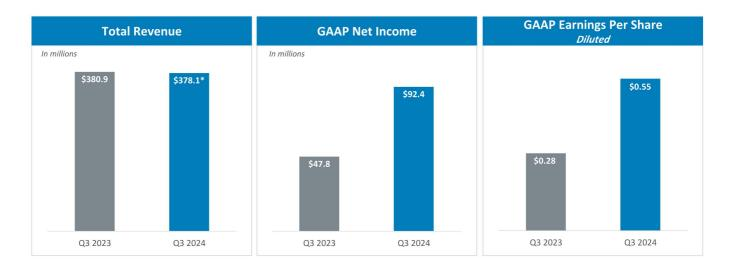
Non-GAAP Financial Measures: This presentation includes information about certain financial measures that are not prepared in accordance with generally accepted accounting principles in the U.S. ("GAAP"), including non-GAAP net income and EBITDA (earnings before interest, taxes, depreciation and amortization). The Company provides these non-GAAP financial measures of the Company's performance to investors because management believes that these non-GAAP financial measures, when viewed with the Company's results under GAAP and the accompanying reconciliations, are useful in identifying underlying trends in ongoing operations. These non-GAAP measures are not based on any standardized methodology prescribed by GAAP and are not necessarily comparable to similar measures presented by other companies. Reconciliations of non-GAAP financial measures to the most directly comparable GAAP financial measures, to the extent reasonably determinable, can be found in the Appendix of this presentation.

Note Regarding Trademarks: The Company and its affiliates are the owners of various U.S. federal trademark registrations (*) and other trademarks (T^M), including ARISTADA*, ARISTADA INITIO*, LYBALVI* and VIVITROL*, INVEGA SUSTENNA* is a registered trademark of Johnson & Johnson or its affiliated companies. Any other trademarks referred to in this presentation are the property of their respective owners. Appearances of such other trademarks herein should not be construed as any indicator that their respective owners will not assert their rights thereto.

2024 Alkermes. All rights reserved.

Q3 2024 Financial and Operational Performance

Q3 2024 Financial Results Summary



*Q3 2024 results reflect expiration of royalty on U.S. net sales of INVEGA SUSTENNA® in August 2024

Alkermes | 4

Q3 2024 Profitability From Continuing Operations**



*EBITDA (earnings before interest, taxes, depreciation and amortization). Reconciliation of this non-GAAP financial measure to the most directly comparable GAAP financial measure can be found in the Appendix of this presentation **Q3 2024 results reflect expiration of royalty on U.S. net sales of INVEGA SUSTENNA® in August 2024.

Alkermes | 5

© 2024 Alkermes. All rights reserved.

Q3 2024 Revenue Summary

In millions	Q3'24	Q3′23
Total Proprietary Net Sales	\$273.0	\$231.8
VIVITROL®	\$113.7	\$99.3
ARISTADA®*	\$84.7	\$81.8
LYBALVI®	\$74.7	\$50.7
Manufacturing & Royalty Revenue	\$105.1**	\$149.1
Total Revenue	\$378.1**	\$380.9

Amounts in the table above may not sum due to rounding.

*Inclusive of ARISTADA INITIO" **Reflects expiration of royalty on U.S. net sales of INVEGA SUSTENNA* in August 2024.

(Alkermes | 6

Alkermes: 2024 Financial Expectations*

(in millions)	Financial Expectations for Year Ending Dec. 31, 2024
Total Revenues	\$1,500 – \$1,600
COGS	\$230 – \$250
R&D Expense	\$225 – \$255
SG&A Expense	\$625 — \$655
GAAP Net Income	\$350 – \$390
EBITDA [‡]	\$445 – \$485
Non-GAAP Net Income [‡]	\$465 – \$505
Effective Tax Rate	~17%

Expected net sales of proprietary products:

- VIVITROL[®] net sales of \$410M \$430M
- ARISTADA[®] net sales of \$340M \$360M
- LYBALVI®net sales of \$275M \$295M

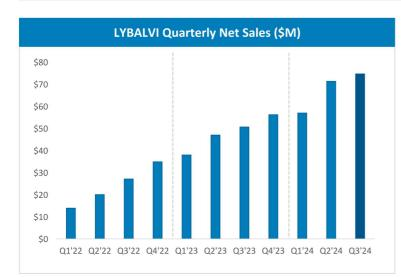
*These expectations were initially provided by the Company on Feb. 15, 2024, are reiterated by the Company on Oct. 24, 2024 and are effective only as of such date. The Company expressly disclaims any obligation to update or reaffirm these expectations. *Reconciliation of these non-GAAP financial measures to the most directly comparable GAAP financial measures can be found in the Appendix of this presentation.

Alkermes | 7

© 2024 Alkermes. All rights reserved.

Q3 2024 Commercial Review

LYBALVI® Performance and Expectations



Q3'24 LYBALVI® net sales of \$74.7M reflects 47% growth compared to Q3'23

• Q3'24 gross-to-net deductions: ~30%

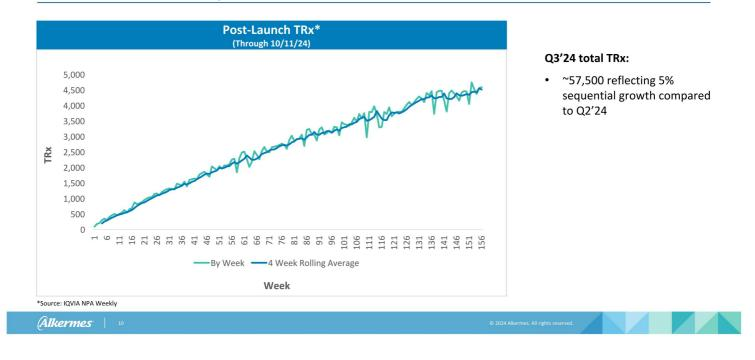
Outlook:

 FY'24 net sales expected to range from \$275M - \$295M*

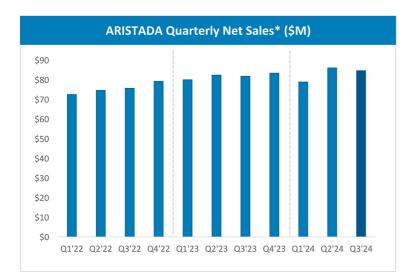
*These expectations were initially provided by the Company on Feb. 15, 2024, are reiterated by the Company on Oct. 24, 2024 and are effective only as of such date. The Company expressly disclaims any obligation to update or reaffirm these expectations.

Alkermes •		

LYBALVI® Prescription Growth Trends



ARISTADA[®] Performance and Expectations



Q3'24 ARISTADA® net sales were \$84.7M

Outlook:

• FY'24 net sales expected to range from \$340M - \$360M^{+*}

Inclusive of ARISTADA INITIO †These expectations were initially provided by the Company on Feb. 15, 2024, are reiterated by the Company on Oct. 24, 2024 and are effective only as of such date. The Company expressly disclaims any obligation to update or reaffirm these expectations.

Alkermes | 11

VIVITROL[®] Performance and Expectations



Q3'24 VIVITROL® net sales were \$113.7M

Outlook:

 FY'24 net sales expected to range from \$410M - \$430M*

* These expectations were initially provided by the Company on Feb. 15, 2024, are reiterated by the Company on Oct. 24, 2024 and are effective only as of such date. The Company expressly disclaims any obligation to update or reaffirm these expectations.

Alkermes [,] ¹²	© 2024 Alkermes. All rights reserved.	

Appendix

Appendix: Amounts Included in Discontinued Operations

(In millions)	Three Months Ended September 30, 2024	
Cost of goods manufactured and sold	\$	
Research and development		0.5
Selling, general and administrative		
Income tax benefit	\$	(0.1)
Loss from discontinued operations, net of tax	Ś	0.4
	,	
(In millions)	Three Me	onths Ended ber 30, 2023
	Three Me	onths Ended
(In millions)	Three Mo Septem	onths Ended ber 30, 2023
(In millions) Cost of goods manufactured and sold	Three Mo Septem	onths Ended ber 30, 2023 0.0
(In millions) Cost of goods manufactured and sold Research and development	Three Mo Septem	onths Ended ber 30, 2023 0.0 32.3

Alkermes | 14

© 2024 Alkermes. All rights reserved.

Appendix: Financial Results GAAP to EBITDA Adjustments

(In millions)	Three Months Ended Three Months Ended September 30, 2024 September 30, 2023
Net Income from Continuing Operations — GAAP	\$ 92.8 \$ 91.6
Adjustments:	
Depreciation expense	7.0 8.9
Amortization expense	0.0 9.0
Interest income	(10.9) (9.4)
Interest expense	6.0 6.0
Income tax provision	17.4 1.2
EBITDA from Continuing Operations	\$ 112.3 \$ 107.2
EBITDA from Discontinued Operations	\$ (0.5) \$ (44.6)
EBITDA	\$ 111.8 \$ 62.7

Alkermes | 15

© 2024 Alkermes. All rights reserved.

Appendix: Financial Results GAAP to Non-GAAP Adjustments

(In millions)	Three Months Ended Three Months Ende September 30, 2024 September 30, 202
Net Income from Continuing Operations — GAAP	\$ 92.8 \$ 91.
Adjustments:	
Share-based compensation expense	22.5 21.
Depreciation expense	7.0 8.
Amortization expense	0.0 9.
Non-cash net interest expense	0.1 0.
Separation expense	0.2 9.
Income tax effect related to reconciling items	(1.3) 3.
Restructuring expense	5.
Non-GAAP Net Income from Continuing Operations	\$ 121.4 \$ 150.
Non-GAAP Net Loss from Discontinued Operations	\$ (0.4) \$ (40.8
Non-GAAP Net Income	\$ 121.0 \$ 109.

Amounts in the table above may not sum due to rounding.

Alkermes[®] | 16

224 Alkermes, All rights reserved.

Appendix: 2024 Guidance GAAP to EBITDA Adjustments

(In millions)	Year Ending December 31, 2024
Projected Net Income — GAAP	\$ 370.0
Adjustments:	
Net interest income	(16.0)
Depreciation expense	35.0
Amortization expense	1.0
Provision for income taxes	75.0
Projected EBITDA	\$ 465.0

Projected GAAP and non-GAAP measures reflect the mid-points within the Company's financial expectations ranges.

(Alkermes			

Appendix: 2024 Guidance GAAP to Non-GAAP Adjustments

(In millions)	Year Endin December 31, 202	
Projected Net Income — GAAP	\$ 370.0	
Adjustments:		
Share-based compensation expense	86.0	
Depreciation expense	35.0	
Amortization expense	1.0	
Non-cash net interest expense	0.5	
Income tax effect related to reconciling items	(7.5)	
Projected Net Income — Non-GAAP	\$ 485.0	

Projected GAAP and non-GAAP measures reflect the mid-points within the Company's financial expectations ranges.

Alkermes | 18

D 2024 Alkermes. All rights reserved.

www.alkermes.com

